Enabling Additional Parallelism in Asynchronous JavaScript Applications

Ellen Arteca ⊠

Northeastern University, Boston, MA, USA

Frank Tip ☑

Northeastern University, Boston, MA, USA

Max Schäfer ⊠ GitHub, Oxford, UK

Abstract

JavaScript is a single-threaded programming language, so asynchronous programming is practiced out of necessity to ensure that applications remain responsive in the presence of user input or interactions with file systems and networks. However, many JavaScript applications execute in environments that do exhibit concurrency by, e.g., interacting with multiple or concurrent servers, or by using file systems managed by operating systems that support concurrent I/O. In this paper, we demonstrate that JavaScript programmers often schedule asynchronous I/O operations suboptimally, and that reordering such operations may yield significant performance benefits. Concretely, we define a static side-effect analysis that can be used to determine how asynchronous I/O operations can be refactored so that asynchronous I/O-related requests are made as early as possible, and so that the results of these requests are awaited as late as possible. While our static analysis is potentially unsound, we have not encountered any situations where it suggested reorderings that change program behavior. We evaluate the refactoring on 20 applications that perform file- or network-related I/O. For these applications, we observe average speedups ranging between 0.99% and 53.6% for the tests that execute refactored code (8.1% on average).

2012 ACM Subject Classification Software and its engineering \rightarrow Automated static analysis; Software and its engineering \rightarrow Concurrent programming structures; Software and its engineering \rightarrow Software performance

Keywords and phrases asynchronous programming, refactoring, side-effect analysis, performance optimization, static analysis, JavaScript

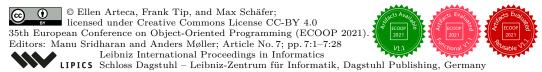
Digital Object Identifier 10.4230/LIPIcs.ECOOP.2021.7

Supplementary Material Software (ECOOP 2021 Artifact Evaluation approved artifact): https://doi.org/10.4230/DARTS.7.2.5

Funding E. Arteca and F. Tip were supported in part by the National Science Foundation grants CCF-1715153 and CCF-1907727. E. Arteca was also supported in part by the Natural Sciences and Engineering Research Council of Canada.

1 Introduction

In JavaScript, asynchronous programming is practiced out of necessity: JavaScript is a single-threaded language and relying on asynchronously invoked functions/callbacks is the only way for applications to remain responsive in the presence of user input and file system or network-related I/O. Originally, JavaScript accommodated asynchrony using event-driven programming, by organizing the program as a collection of event handlers that are invoked from a main event loop when their associated event is emitted. However, event-driven programs suffer from event races [27] and other types of errors [21] and lack adequate support for error handling.



7:2 Enabling Additional Parallelism in Asynchronous JavaScript Applications

In response to these problems, the JavaScript community adopted promises [10, Section 25.6], which enable programmers to create chains of asynchronous computations with proper error handling. However, promises are burdened by a complex syntax where each element in a promise chain requires a call to a higher-order function. To reduce this burden, the async/await feature [10, Section 6.2.3.1] was introduced in the ECMAScript 8 version of JavaScript, as syntactic sugar for common usage patterns of promises. A function designated as async can await asynchronous computations (either calls to other async functions or promises), enabling asynchronous programming with minimal syntactic overhead.

The async/await feature has quickly become widely adopted, and many libraries have adopted promise-based APIs that enable the use of async/await in user code. However, many programmers are still unfamiliar with promises and async/await and are insufficiently aware of how careless use of these features may negatively impact performance. In particular, programmers often do not think carefully enough about when to create promises that are associated with initiating asynchronous I/O operations and when to await the resolution of those promises and trigger subsequent computations.

As JavaScript is single-threaded, it does not support multi-threading/concurrency at the language level. However, the placement of promise-creation operations and the awaiting of results of asynchronous operations can have significant performance implications because many JavaScript applications execute in environments that do feature concurrency. For example, a JavaScript application can interact with servers, file systems, or databases that can execute multiple operations concurrently. Therefore, in general, it is desirable to trigger asynchronous activities as early as possible and await their results as late as possible, so that a program can perform useful computations while asynchronous I/O requests are being processed in the environment.

In this paper, we use static interprocedural side-effect analysis [4] to detect situations where oversynchronization occurs in JavaScript applications. For a given statement s, our analysis computes sets MOD(s) and REF(s) of access paths [22] that represent sets of memory locations modified and referenced by s, respectively. We use this analysis to suggest how await-expressions of the form await e_{io} can be refactored, where e_{io} is an expression that creates a promise that is settled when an asynchronous I/O operation completes. Here, the idea is to "split" such await-expressions so that: (i) the promise creation is moved to the earliest possible location within the same scope and (ii) the awaiting of the result of the promise is moved to the latest possible location within the same scope. Like most static analyses for JavaScript, the side-effect analysis is unsound, so the programmer needs to ensure that program behavior is preserved, by reviewing the suggested refactorings carefully and running the application's tests.

We implemented the static analysis in CodeQL [2, 12], and incorporated it into a tool called ReSynchronizer¹ that automatically refactors I/O-related await-expressions. In an experimental evaluation, we applied ReSynchronizer to 20 open-source Node.js applications that perform asynchronous file-system I/O and asynchronous network I/O. Our findings indicate that, on these subject applications, our approach yields speedups ranging between 0.99% and 53.6% when running tests that execute refactored code (8.1% on average). We detected no situations where unsoundness in the static analysis resulted in broken tests.

In summary, the contributions of this paper are as follows:

■ The design of a static side-effect analysis for determining MOD and REF sets of access paths, and the use of this analysis to suggest how I/O-related await-expressions can be refactored to improve performance,

¹ The source code of the tool and all of our data is available on GitHub

- Implementation of this analysis in a tool called *ReSynchronizer*, and
- An evaluation of *ReSynchronizer* on 20 open-source projects, demonstrating that our approach can produce significant speedups and scales to real-world applications.

The remainder of this paper is organized as follows. Section 2 reviews JavaScript's promises and async/await features. In Section 3, a real-world example is presented that illustrates how reordering await-expressions may yield performance benefits. Section 4 presents the side-effect analysis that serves as the foundation for our approach. Section 5 presents an evaluation of our approach on open-source JavaScript projects that use async/await. Related work is discussed in Section 6. Section 8 concludes and provides directions for future work.

2 Review of promises and async/await

This section presents a brief review of JavaScript's promises [10, Section 25.6] and the async/await feature [10, Section 6.2.3.1] for asynchronous programming. Readers already familiar with these concepts may skip this section.

A promise represents the result of an asynchronous computation, and is in one of three states. Upon creation, a promise is in the pending state, from where it may transition to the fulfilled state, if the asynchronous computation completes successfully, or to the rejected state, if an error occurs. A promise is settled if it is in the fulfilled or rejected state. The state of a promise can change only once, i.e., once a promise is settled, its state will never change again.

Promises are created by invoking the Promise constructor, which expects as an argument a function that itself expects two arguments, resolve and reject. Here, resolve and reject are functions for fulfilling or rejecting a promise with a given value, respectively. For example, the following code:

```
const p = new Promise(function(resolve, reject) {
  setTimeout(function() { resolve(17); }, 1000);
});
```

creates a promise that is fulfilled with the value 17 after 1000 milliseconds.

Once a promise has been created, the then method can be used to register *reactions* on it, i.e., functions that are invoked asynchronously from the main event loop when the promise is fulfilled or rejected. Consider extending the previous example as follows:

```
4 p.then(function f(v) { console.log(v); return v+1; });
```

In this case, when the promise assigned to p is fulfilled, the value that it was fulfilled with will be passed as an argument to the resolve-reaction f, causing it to print the value 17 and return the value 18.

The then function creates a promise, which is resolved with the value returned by the reaction. This enables the creation of a *promise chain* of asynchronous computations. For instance, extending the previous example with:

```
5 p.then(function(x) { return x+1; })
6 .then(function(y) { return y+2; })
7 .then(function(z) { console.log(z); })
```

results in the value 20 being printed.

The examples given so far only specify fulfill-reactions, but in general, care must be taken to handle failures. In particular, the promise implicitly created by calling then is rejected if an exception occurs during the execution of the reaction. To this end, the catch method can

be used to register reject-reactions that are to be executed when a promise is rejected. The catch method is commonly used at the end of a promise chain. For example:

```
8 p.then(function(x) { return x+1; })
9 .then(function(y) { throw new Error(); })
10 .then(function(z) { console.log(z); })
11 .catch(function(err) { console.log('error!'); })
```

results in 'error!' being printed.

Recently, several popular libraries for performing I/O-related operations have adopted promise-based APIs. For example, fs-extra is a popular library that provides various file utilities, including a method copy for copying files. The copy function returns a promise that is fulfilled when the file-copy operation completes successfully, and that is rejected if an I/O error occurs, enabling programmers to write code such as:²

```
12 const fs = require('fs-extra')
13 fs.copy('/tmp/myfile', '/tmp/mynewfile')
14 .then(function() { console.log('success!'); })
15 .catch(function(err) { console.error(err); })
```

JavaScript's async/await feature builds on promises. A function can be designated as async to indicate that it performs an asynchronous computation. An async function f returns a promise: if f returns a value, then its associated promise is fulfilled with that value, and if an exception is thrown during execution of f, its associated promise is rejected with the thrown value. The await keyword may be used inside the body of async functions, to accommodate situations where the function relies on other asynchronous computations. Given an expression e that evaluates to a promise, the execution of an expression await e that occurs in the body of an async function f will cause execution of f to be suspended, and control flow will revert to the main event loop. Later, when the promise is fulfilled with a value v, execution of f will resume, and the await-expression will evaluate to v. In the case where the promise that e evaluates to is rejected with a value w, execution will resume and the evaluation of the await-expression will throw w as an exception that can be handled using the standard try/catch mechanism. Below, we show a variant of the previous example rewritten to use async/await.

```
async function copyFiles() {
   try {
      await fs.copy('/tmp/myfile', '/tmp/mynewfile')
      console.log('success!')
} catch (err) {
   console.error(err)
}
```

As is clear from this example, the use of <code>async/await</code> results in code that is more easily readable. Here, execution of <code>copyFiles</code> will be suspended when the await-expression on line 18 is encountered. Later, when the file-copy operation has completed, execution will resume. If the operation completes successfully, line 19 will execute and a message 'success!' is printed. Otherwise, an exception is thrown, causing the handler on line 20 to execute.

As a final comment, we remark on the fact that it is straightforward to convert an existing event-based API into an equivalent promise-based API, by creating a promise that is settled when an event arrives. Various utility libraries exist for such "promisification" of event-driven APIs, e.g., util.promisify [14] and universalify [33].

² Example adapted from https://www.npmjs.com/package/fs-extra.

```
24
   export async function getStatus(repository) {
25
        const stdout = await gitMergeTree(repository)
        const parsed = parsePorcelainStatus(stdout) (A)
26
27
        const entries = parsed.filter(isStatusEntry) B
28
        const hasMergeHead = await fs.pathExists(getMergeHead(repository))
29
30
        const hasConflicts = entries.some(isConflict) ()
31
32
        const state = await getRebaseInternalState(repository)
33
34
        const conflictDetails = await getConflictDetails(repository,
                                         hasMergeHead, hasConflicts, state)
35
36
37
        buildStatusMap(conflictDetails) G
   }
38
```

(a)

```
39
   async function getRebaseInternalState(repository) {
40
        let targetBranch = await fs.readFile(getHeadName(repository))
41
        if (targetBranch.startsWith('refs/heads/'))
          targetBranch = targetBranch.substr(11).trim() D
42
43
44
        let baseBranchTip = await fs.readFile(getOnto(repository))
45
        baseBranchTip = baseBranchTip.trim() (E)
46
        return { targetBranch, baseBranchTip } (F)
47
48
```

(b)

Figure 1 Example.

3 Motivating Example

We now present a motivating example that illustrates the performance benefits that may result from reordering await-expressions. The example was taken from Kactus³, a git-based version control tool for design sketches. Figure 1(a) shows a function getStatus that is defined in the file status.ts⁴. As an async function, getStatus may depend on the values computed by other async functions, by awaiting such values in await-expressions. The code shown in Figure 1(a) contains four such await-expressions, on lines 25, 29, 32, and 34, which we now consider in some detail:

- The await-expression on line 25 invokes an async function gitMergeTree (omitted for brevity) that relies on the dugite and child_process libraries to execute a git merge-tree command in a separate process.
- The await-expression on line 29 calls an async function pathExists from the fs-extra package mentioned above, to check if a file MERGE_HEAD exists in the .git directory. pathExists is implemented in terms of the function access from the built-in fs package provided by the Node.js platform, which in turn triggers the execution of an OS-level file-read operation.
- The await-expression on line 32 calls an async function getRebaseInternalState, of which

 $^{^3}$ See https://kactus.io/.

⁴ Some details not pertinent to the program transformation under consideration have been elided here. The complete source code can be found at https://github.com/kactus-io/kactus.

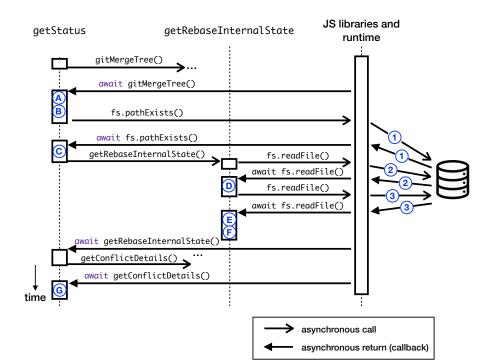


Figure 2 Visualization of the execution of getStatus.

we show some relevant fragments in Figure 1(b). Note in particular that two asynchronous file-read operations are performed on lines 40 and 44, using the readFile function from fs-extra. Each of these calls causes the execution of an OS-level file-read operation.

The await-expression on line 34 invokes an async utility function getConflictDetails (omitted for brevity) to gather information about files that have merge conflicts.

Figure 2 shows a UML Sequence Diagram⁵ that visualizes the flow of control during the execution of getStatus. In this diagram, labels \bigcirc inside timelines indicate when code fragments labeled similarly in Figure 1 execute. Furthermore, labels \bigcirc 0 indicate when file I/O operations associated with the call to fs.pathExists on line 29 and with the two calls to fs.readFile in function getRebaseInternalState execute.

The leftmost timeline in the diagram depicts the execution of code fragments in the getStatus function itself. The middle timeline depicts the execution of function getRebaseInternalState. The timeline on the right, labeled "JS libraries and runtime" visualizes the execution of functions in JavaScript libraries such as fs-extra and other libraries that the application relies on such as universalify [33], graceful-fs [30], and libraries such as the fs file-system package that are included with the JS runtime.

Taking a closer look at the diagram, we can observe that the code fragments (A) and (B) will run before I/O operation (1) is initiated. Then, after I/O operation (1) has completed, code fragment (C) is evaluated. Next, when getRebaseInternalState is invoked, I/O operation (2) is initiated. After it has completed, code fragment (D) executes, which is followed in turn by I/O operation (3). When that operation completes, code fragments (E) and (F) execute,

⁵ To prevent clutter, the diagram only shows asynchronous calls and returns and elides details that are not relevant to the example under consideration.

and finally code fragment G executes. Crucially, the use of await on lines 29, 32, 40, and 44 ensures that each file I/O operation must complete before execution can proceed. As a result, the file I/O operations 1 - 3 execute in a strictly sequential order, where each operation must complete before the next one is dispatched.

However, most JavaScript runtimes are capable of processing multiple asynchronous I/O requests concurrently. In this paper, we demonstrate that it is often possible to refactor JavaScript code in a way that enables for multiple I/O requests to be processed concurrently with the main program. The refactoring that we envision targets expressions of the form await e_{io} , where e_{io} is an expression that creates a promise that is settled when an asynchronous I/O operation completes. The expressions await fs.pathExists(getMergeHead(repository)) on line 29 and await getRebaseInternalState (repository) on line 32 are examples of such expressions, as are the await-expressions on lines 40 and 44 in Figure 1(b).

Conceptually, the refactoring involves splitting an expression await e_{io} occurring in an async function f into two parts:

- 1. a local variable declaration var $t = e_{io}$ that starts the asynchronous I/O operation and that is placed as early as possible in the control-flow graph of f, and
- 2. an expression await t where the result of the asynchronous I/O operation is awaited and that is placed as late as possible in the control-flow graph of f.

We will make the notions "as early as possible" and "as late as possible" more precise in Section 4, but intuitively, the idea is that we want to move the expression e_{io} before any statement that precedes it – provided that this does not change the values computed or side-effects created at any program point. Likewise, we want to move the expression await t after any statement that follows it provided that this does not alter the values computed or side-effects created at any program point. Section 4 will present a static data flow analysis for determining when statements can be reordered.

Figure 3(a) shows how the getStatus function is refactored by our technique. As can be seen in the figure, the await-expression that occurred on line 29 in Figure 1(a) is split into the declaration of a variable T1 on line 53 and an await-expression on line 60 in Figure 3(a). Likewise, the await-expression that occurred on line 32 in Figure 1(a) is split into the declaration of a variable T2 on line 54 and an await-expression on line 59 in Figure 3(a).

The await-expression on line 25 cannot be split because it relies on process.spawn to execute a git merge-tree command in a separate process, and our analysis conservatively assumes that statements that spawn new processes have side-effects and thus cannot be reordered (this is discussed in detail in Section 4.4). Furthermore, the await-expression on line 34 was not reordered because it references the variable state defined on the previous line, and it defines a variable conflictDetails that is referenced in the subsequent statement, so any reordering might cause different values to be computed at those program points.

The two await-expressions in Figure 1(b) can also be split, and the resulting refactored code is shown in Figure 3(b).

Figure 4 shows a UML Sequence diagram that visualizes the execution of the refactored getStatus method. As can be seen in the figure, the I/O operation labeled ① is now initiated after code fragment ⓐ executes. However, since the result of this I/O operation is not needed until after code fragment ⓒ has executed, this I/O operation can now execute concurrently with I/O operations ② and ③ . Additional potential for concurrency is enabled by starting I/O operation ③ before awaiting the result of I/O operation ② . Note that, as a result of splitting await-expressions and reordering statements, the labeled code fragments now execute in a slightly different order: ⓐ, ⓑ, ⓒ, ⓒ . Our static analysis, defined in Section 4 inspects the MOD and REF sets of

```
export async function getStatus(repository) {
49
50
        const stdout = await gitMergeTree(repository)
51
        const parsed = parsePorcelainStatus(stdout) (A)
52
53
        let T1 = fs.pathExists(getMergeHead(repository))
       let T2 = getRebaseInternalState(repository)
54
55
56
        const entries = parsed.filter(isStatusEntry) B
57
        const hasConflicts = entries.some(isConflict) (c)
58
59
        const state = await T2
        const hasMergeHead = await T1
60
61
        const conflictDetails = await getConflictDetails(repository,
62
                                          hasMergeHead, hasConflicts, state)
63
        buildStatusMap(conflictDetails) (G)
64
   }
65
```

(a)

```
66
   async function getRebaseInternalState(repository) {
67
       let T3 = fs.readFile(getHeadName(repository))
68
       let T4 = fs.readFile(getOnto(repository))
       let targetBranch = await T3
69
       if (targetBranch.startsWith('refs/heads/'))
70
71
          targetBranch = targetBranch.substr(11).trim() D
72
73
       let baseBranchTip = await T4
74
       baseBranchTip = baseBranchTip.trim() (E)
75
76
       return { targetBranch, baseBranchTip } (F)
   }
77
```

(b)

Figure 3 Example, reordered.

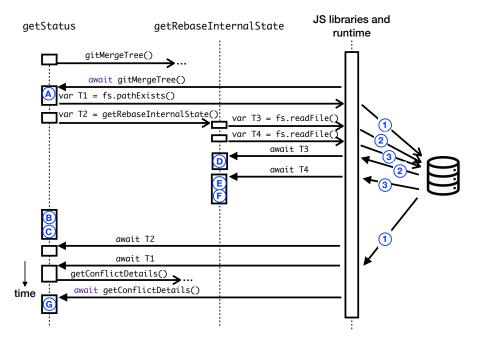


Figure 4 Visualization of the execution of getStatus after reordering.

memory locations modified and referenced by statements to determine when reordering is safe. The analysis is unsound, and may potentially suggest reorderings that change program behavior, so programmers need to review the suggested changes carefully and run their tests to ensure that behavior is preserved. In practice, however, we have not encountered any cases where invalid reorderings were suggested, as we will discuss in Section 5.3.

At this point, the reader may wonder whether the additional concurrency enabled by the suggested transformation results in performance improvements. For the Kactus project from which the example was taken, a total of 72 I/O-related await-expressions were reordered by our technique, including the ones discussed above. Of the 799 tests associated with Kactus, 172 execute at least one reordered await-expression. For these impacted tests, we observed an average speedup of 7.2%. We discuss our experimental results in detail, in Section 5.

4 Approach

This section presents a static analysis for determining how await-expressions can be reordered to reduce over-synchronization. The analysis determines whether reordering adjacent statements may impact program behavior by determining the side-effects of each statement. Here, the *side-effects* of statements are defined in terms of MOD and REF sets [4] of access paths [22]. Below, we will define these concepts before introducing predicates that specify when statements can be reordered.

4.1 Access paths

An access path represents a set of memory locations referred to by an expression in a program. The access path representation that we use is based on the work by Mezzetti et al. [22]: starting from a root, an access path records a sequence of property reads, method calls and function parameters that need to be traversed to arrive at the designated locations. It is often also useful to view access paths as representing a set of values, namely those values that are stored in these locations at runtime. Access paths a conform to the following grammar:

```
a ::= \mathbf{root} a root of an access path
\begin{vmatrix} a.f & \text{a property } f \text{ of an object represented by } a \\ a() & \text{values returned from a function represented by } a \\ a(i) & \text{the } i^{\text{th}} \text{ parameter of a function represented by } a \\ a_{\mathbf{new}}() & \text{instances of a class represented by } a \end{vmatrix}
```

Mezzetti et al. developed access paths to abstractly represent objects originating from a particular API. As such, their **root** was always of the form $\mathbf{require}(m)^6$. We additionally allow variables as roots, including both global variables and local variables, with the latter also covering function parameters including the implicit receiver parameter this.

- **Example 4.1.** We give a few examples of access paths:
- The local variable targetBranch declared on line 40 in Figure 1 is represented by the access path targetBranch.
- The argument 'refs/heads/' in the method call targetBranch.startsWith('refs/heads/') on line 41 is represented by the access path targetBranch.startsWith(1).

⁶ This represents an import of package m. For simplicity, we use this same notation to represent packages imported using require or import.

■ The property-access expression fs.pathExists on line 29 is represented by the access path require(fs-extra).pathExists.

Note that access paths are not canonical: due to aliasing, it is possible for multiple access paths to represent the same memory locations. This may give rise to unsoundness in the analysis, as will be discussed in Section 4.10.

4.2 MOD and REF

Intuitively, for a given statement or expression s, MOD(s) is a set of access paths representing locations modified by s and REF(s) is a set of access paths representing locations referenced by s. If s is a compound statement or expression such as a block, if-statement, or while-statement, MOD(s) and REF(s) include all access paths modified/referenced in any component of s, respectively. Furthermore, if s includes a function call $e.f(\cdots)$, MOD(s) and REF(s) include all access paths modified/referenced in any statement in any function transitively invoked from this call site⁷.

When a statement s contains an assignment to an access path a, the set MOD(s) contains a and all access paths that are rooted in a. However, note that we limit the set of access paths in MOD(s) to those that are explicitly referenced in the program. To understand why this must be the case, consider a scenario where a is a variable containing a string. Such a variable has all properties that are defined on strings. As one particular example, consider the toString function defined on strings. Since a.toString() is rooted in a, MOD(s) should include a.toString(). The result of a.toString() is also a string, which means that a.toString().toString() is another valid access path rooted in a, and should be included in MOD(s). This could be repeated ad infinitum, and is only one possible example of such an infinite recursive process. So, to ensure that MOD(s) and REF(s) are always finite sets, they only include access paths that actually occur in the program.

Note that, in JavaScript, it is also possible to access properties dynamically, with expressions of the form e[p], where p is a value computed at run time. In such cases, our analysis cannot statically determine which of e's properties is specified by p, and so we conservatively assume that all properties of e are accessed (i.e., all access paths rooted in e).

▶ **Example 4.2.** Consider the assignment statement on line 40 in Figure 1.

```
let targetBranch = await fs.readFile(getHeadName(repository))
```

Since we are assigning to targetBranch, this statement modifies targetBranch and all access paths rooted in targetBranch. From a quick glance at the code, we can see that two properties of targetBranch are accessed (startsWith and substr) and called as methods, and the trim method is called on the result of calling substr (and none of these has any further properties accessed). The assignment also contains a call to getHeadName – the function body is elided for brevity, but suffice it to say that getHeadName does not modify its repository argument or any global variables. Taking these considerations into account, the following MOD set is computed for the statement on line 40:

{ targetBranch, targetBranch.startsWith, targetBranch.startsWith(), targetBranch.substr, targetBranch.substr(), targetBranch.substr().trim, targetBranch.substr().trim() }

Note that for brevity, when describing modification/reference of the locations abstractly represented by an access path, we refer to it as modification/reference of the access path itself.

 $^{^8}$ See https://developer.mozilla.org/en-US/docs/Web/JavaScript/Reference/Global_Objects/String.

The REF set includes all access paths referenced in the assignment, which includes the call to fs.readFile that is represented by the access path require(fs-extra).readFile(), the function getHeadName, and the variable repository. In the implementation of function getHeadName, there is a call to fs.pathExists, another to Path.join, and an access to the path property of the repository object. Therefore, the REF set for the statement is:

```
{ require(fs-extra), require(Path), require(fs-extra).readFile, require(fs-extra).readFile(),
    require(fs-extra).pathExists, require(fs-extra).pathExists(), require(Path).join,
    require(Path).join(), repository, repository.path }
```

Note that, for a given statement s, MOD(s) and REF(s) do not include access paths rooted in local variables, parameters or this parameters in scopes disjoint from the scope of s. For example, for the statement on line 32 where we see a call to <code>getRebaseInternalState</code>, the MOD set does not include an access path <code>targetBranch</code> for the local variable <code>targetBranch</code> modified in that function because it has no effect on the calling statement.

4.3 Determining whether statements are independent

In order to determine whether two adjacent statements s_1 and s_2 can be reordered, we need to determine whether doing so might change the values computed at either statement. We consider statements s_1 and s_2 data-independent if all of the following criteria are satisfied:

- 1. $MOD(s_1) \cap MOD(s_2) = \emptyset$
- **2.** $MOD(s_1) \cap REF(s_2) = \emptyset$
- **3.** $REF(s_1) \cap MOD(s_2) = \emptyset$

If s_1 and s_2 are not data-independent, then we will say that they are data-conflicting.

▶ Example 4.3. We discussed the MOD set for the statement at line 40 in Figure 1 in Example 4.2. Similarly, the statement on line 44 is an assignment to variable baseBranchTip, whose MOD set consists of {baseBranchTip, baseBranchTip.trim, baseBranchTip.trim()}. Since neither of these statements is modifying data that the other is modifying or referencing, these statements are data-independent. Note that they do have an overlap in the REF sets: both statements include calls to fs.readFile, and access the variable repository. However, since these accesses are read-only, the order in which they execute does not need to be preserved. Indeed, in Figure 3, we see that, in the reordered code, the await for the targetBranch assignment is moved after the baseBranchTip assignment.

Since the statement on line 44 has baseBranchTip in its MOD set, it *data-conflicts* with the statement on line 45 which uses the value of variable baseBranchTip, indicating that these statements cannot be reordered. Indeed, in Figure 3, we see that the await for the assignment of baseBranchTip remains before the reference to baseBranchTip on line 74.

Note that, since access paths are not canonical, data independence is not, strictly speaking, a sound criterion for reorderability: if two statements modify the same location under different access paths, we will consider them to be data independent, but reordering them may be unsafe. This issue and other factors that may impact soundness are discussed in Section 4.10.

4.4 Environmental side effects

So far, we have only considered side-effects consisting of referencing and modifying locations through variables and object properties. However, statements may also have side-effects beyond the state of the program itself, such as modifications to file systems, or the environment in which the program is being executed. Our approach to handling such side-effects is to

Table 1 Functions with environment-specific MOD side-eff

Environment	Function names
FILE_SYSTEM	fs.write* (i.e. fs.write, fs.writeSync, writeFile, etc)
FILE_SYSTEM	fs.append* (i.e. fs.append, appendFile, etc)
FILE_SYSTEM	fs.unlink, fs.remove, fs.rename, fs.move, or fs.copy
FILE_SYSTEM	fs.mkdir or fs.rmdir or fs.rimraf
FILE_SYSTEM	fs.output* (i.e. fs.output, fs.outputFileSync, etc)
FILE_SYSTEM	process.chdir
NETWORK	network.start or network.stop or network.launch
NETWORK	network.write, or network.load (a write to the contents of a page)
NETWORK	network.goto (for changing pages in puppeteer; it is analogous to chdir for fs)

model them in terms of MOD and REF sets for (pseudo-)variables. We distinguish two types of special side effects: *global* and *environment-specific*, which we discuss below.

Global environmental side-effects

We say that a statement s has a global side-effect if it could affect any of the data in the program or its environment. In such cases, our analysis infers that $MOD(s) = \top$ and $REF(s) = \top$, where \top is the set containing all access paths computed for the program. Currently, our analysis flags the following functions as having global side-effects: eval, exec, spawn, fork, run, and setTimeout. All but the last of these functions may execute arbitrary code and setTimeout is often used to explicitly force a specific execution order⁹.

Environment-specific side-effects

We say a statement has an *environment-specific side-effect* if it can affect a specific aspect of the program's run-time environment, such as the file system or network. Environment-specific side-effects are modeled in terms of MOD and REF sets for pseudo-variables that are introduced for the aspect of the environment under consideration.

The experiments reported on in this paper focus on applications that access the file system or a network and we model these environments using pseudo-variables <code>__FILE_SYSTEM__</code> and <code>__NETWORK__</code> respectively.

Our current implementation flags a statement as having an environment-specific MOD side-effect if it consists of a call to any of the functions listed in Table 1. For each of these operations, the MOD sets will include the corresponding environment pseudo-variable. For example, the first row reads as follows: a statement including any function starting with write (i.e. write, writeSync, writeFile, etc.) that originates from a file system-dependent package will include the pseudo-variable __FILE_SYSTEM__ in its MOD set.

Any other operations that reference the environments will have their REF set include the corresponding pseudo-variable (e.g., fs.readFile references __FILE_SYSTEM__, and express.get references __NETWORK__)¹⁰. As a result, no statements that reference an environment can be reordered around a call that may modify that environment. For example, no file read will ever be reordered around a file write, since the file read statements have __FILE_SYSTEM__ in

⁹ While conducting our experiments, we ran into cases where reordering awaits around a call to setTimeout caused changes in program behavior because the execution order was modified.

 $^{^{10}}$ This full list is included in a table analogous to Table 1 in the supplementary materials.

the REF set and the file write statements have __FILE_SYSTEM__ in the MOD set¹¹. However, any two file reads can be reordered (as seen in our motivating example), since there will never be a data conflict between read-only operations.

Algorithm 1 Predicate for determining if an access path a is modified by a statement s.

```
Input: s statement and a access path
Result: True if s modifies a, False otherwise
 1: predicate MOD(s, a)
        // (i) base case: direct modification of a
 3:
        (s has environmental side-effect a \vee s declares or assigns to a)
        V // recursive cases...
 4:
           // (ii) check if there's a statement nested in s (in the AST) that modifies a
 5:
          \exists s_{in}, nestedIn(s_{in}, s) \land MOD(s_{in}, a)
 6:
           // (iii) check if s modifies a base path of a
 7:
          \vee \exists b, b.p == a \land MOD(s, b)
 8:
 9:
           // (iv) check if s modifies a property of a using a dynamic property expression
10:
          \vee s assigns to a[p]
           // (v) check if s contains a call to a function that modifies a
11:
           \vee \exists f, \ called In(f,s) \wedge \exists \ s_f \in f_{body},
13:
              // direct modification of a in the function
              MOD(s_f, a)
14:
15:
             V// parameter alias to a is modified in the function
              a 	ext{ is } f's i<sup>th</sup> argument \wedge \exists a_{pi}, MOD(s_f, a_{pi}) \wedge a_{pi} 	ext{ is } f's i<sup>th</sup> parameter
16:
17: end predicate
```

4.5 Computing MOD and REF sets

Algorithm 1 shows our algorithm for computing MOD sets¹², expressed as a predicate MOD. The MOD predicate states that statement s modifies access path a if one of the following conditions holds: (i) s modifies a directly in an assignment or in the initializer associated with a declaration, or via an environment-specific side effect, (ii) there is a statement nested inside s that modifies a, (iii) s modifies a base path of a (i.e., a == b.p, and s modifies b), (iv) s modifies a property of a using a dynamic property expression p, or (v) s consists of a call to a function f, the body of f contains a statement s_f , and either s_f modifies a or s_f modifies a parameter of f that is bound to a.

Algorithm 2 Predicate for determining if two statements have overlapping MOD/REF sets.

```
Input: s_1 and s_2 statements

Result: boolean indicating if s_1 and s_2 are data-independent

1: predicate dataIndependent(s_1, s_2)

2: \forall a, MOD(s_1, a) \Longrightarrow \neg MOD(s_2, a)

3: \wedge \forall a, MOD(s_1, a) \Longrightarrow \neg REF(s_2, a)

4: \wedge \forall a, REF(s_1, a) \Longrightarrow \neg MOD(s_2, a)

5: end predicate
```

¹¹We have taken this conservative approach because, in many cases, it is not possible to determine precisely which files are being accessed because names of accessed files are specified with string values that may be computed at run time.

 $^{^{12}}$ REF sets are computed analogously; pseudocode of the REF algorithm is in the supplementary material.

```
Input: s_1 and s_2 statements

Result: boolean indicating if the statements can be exchanged

1: predicate exchangeable(s_1, s_2)

2: dataIndependent(s_1, s_2)

3: \land \neg isControlFlowStmt(s_1) \land \neg isControlFlowStmt(s_2)

4: \land inSameBlock(s_1, s_2)

5: end predicate
```

4.6 Determining whether statements can be exchanged

As a first step towards determining reordering opportunities, Algorithm 2 defines a predicate for determining if two statements are data-independent, by checking that they do not have conflicting side-effects. This predicate operationalizes the condition that was specified in Section 4.3. However, data-independence is by itself not a sufficient condition for statements being exchangeable. Algorithm 3 shows a predicate exchangeable that checks if two statements s_1 and s_2 are exchangeable by checking that: (i) they are data independent, (ii) neither is a control-flow construct such as return or the test condition of an if or loop, and (iii) they occur in the same block. Condition (iii) expresses that we do not move statements into a different scope, to avoid problems that might arise due to name collisions. As part of future work, we plan to incorporate strategies from existing refactorings [28] to relax this condition so that statements can be moved into different scopes.

Algorithm 4 Predicate for determining if statement s can be reordered above another statement s_{up} .

```
Input: s and s_{up} statements

Result: boolean indicating if s can be reordered above s_{up}

1: predicate stmtCanSwapUpTo(s, s_{up})

2: s == s_{up} // base case

3: \lor // recursive case

4: \exists s_{mid}, (stmtCanSwapUpTo(s, s_{mid}) \land b

5: s_{up}.nextStmt == s_{mid} \land b

6: exchangeable(s, s_{up})

7: end predicate
```

Algorithm 5 Predicate for finding the earliest statement above which s can be placed.

```
Input: s and result statements

Result: boolean indicating if result is the earliest statement above which s can be swapped

1: predicate earliestStmtToSwapWith(s, result)

2: // find the earliest statement s can swap above (min by source code location)

3: result == min( all stmts s_i where inSameBlock(s, s_i) \land stmtCanSwapUpTo(s, s_i))

4: end predicate
```

4.7 Identifying reordering opportunities

We are now in a position to present our algorithm for identifying reordering opportunities. The analysis for determining earliest point above which a statement can be placed is symmetric to

that for the latest point below which a statement can be placed, so without loss of generality we will focus on the case of determining the earliest point. Our solution for this problem takes the form of two predicates, stmtCanSwapUpTo and earliestStmtToSwapWith ¹³.

Algorithm 4 defines a predicate stmtCanSwapUpTo that associates a statement s with an earlier statement s_{up} above which it can be reordered. This predicate relies on the predicate exchangeable to determine if it can be swapped with each statement in between s and s_{up} . If one of these intermediate statements data-conflicts with s then reordering is not possible.

The predicate earliestStmtToSwapWith defined in Algorithm 5 uses stmtCanSwapUpTo to find the earliest statement above which a statement can be placed.

We apply this predicate to statements containing I/O-dependent await-expressions, to identify reordering opportunities that can enable concurrent I/O. Here, an await-expression is considered I/O-dependent if it (transitively) invokes functions originating from one of the (many) npm packages that make use of the file system or work across a network. I/O dependency is determined by analyzing the call graph, much like how we compute MOD and REF sets. In particular, for statement s we look for calls to I/O-related package functions explicitly in s, or in a function transitively called by s. In terms of access paths, these calls correspond to function call access paths rooted in a **require**(m) for some I/O-dependent package m. This algorithm is included in pseudocode in the supplementary materials.

4.8 Program transformation

As discussed in Section 3, the execution of an await-expression await e_{io} involves two key steps: the creation of a promise, and awaiting its resolution. The creation of the promise kicks off an asynchronous computation, and our goal is to move it as early as possible, so as to maximize the amount of time where it can run concurrently with the main program or other concurrent I/O. On the other hand, we want to await the resolution of the promise as late as possible, for the same reason. We achieve this objective by splitting the original await-expression into two statements var $t = e_{io}$ and await t, and using our analysis to move the former as early as possible, and the latter as late as possible. The example given previously in Section 3 illustrates an application of this refactoring to a real code base.

4.9 Implementation

We implemented our approach in a tool named ReSynchronizer¹⁴. The static analysis algorithm, as presented in Section 4, is implemented using approximately 1,600 lines of QL [2], building on extensive libraries for writing static analyzers provided by CodeQL [13]. In particular, we rely on existing frameworks for dataflow analysis and call graphs, and on an implementation of access paths that we extended to suit our analysis, as discussed. Note that the CodeQL standard library caps access paths at a maximum length of 10; this could lead to MOD/REF for very long paths not being accounted for, which is a source of potential unsoundness (see Section 4.10). The CodeQL representation of local variables also relies on single static assignment (SSA), enabling us to regain some precision that would be lost in a purely flow-insensitive analysis.

Once ReSynchronizer has determined the await-expressions that are to be reordered and where they should be moved to, the next stage of the tool is to create the transformed program so that the programmer can review the changes and run the tests. The actual

 $^{^{13}\}operatorname{Pseudocode} \text{ for } stmtCanDownUpTo \text{ and } latestStmtToSwapWith \text{ included in the supplementary material.}$

¹⁴ ReSynchronizer will be made available as an artifact.

7:16 Enabling Additional Parallelism in Asynchronous JavaScript Applications

reordering is done by splitting and moving nodes around in a parse tree representation of the program. We implemented this in Python, and use the pandas library[25] to store our list of statements to reorder in a dataframe over which we can efficiently apply transformations.

4.10 Soundness of the Analysis

As mentioned, it is possible for multiple access paths to represent the same memory locations because our analysis only accounts for aliasing resulting from passing an argument to a function (i.e., where an argument is referenced by the parameter name in the function's scope). As a result, our analysis may deem two statements to be data-independent when they are accessing the same memory locations, which may result in invalid orderings being suggested. Unsoundness may also arise because the underlying CodeQL infrastructure limits the lengths of access paths to a maximum length of 10, and because of unsoundness in the call graph that is used to compute MOD and REF sets. For example, the use of dynamic features such as eval may give rise to missing edges in the call graph, causing the absence of access paths in the MOD and REF sets, which in turn may result in invalid reordering suggestions. Section 5.3 reports on how often unsoundness has been observed in practice in our experimental evaluation.

5 Evaluation

In this section, we apply our technique to a collection of open-source JavaScript applications to answer the following research questions:

RQ1 (Applicability). How many await-expressions are identified as candidates for reordering?

RQ2 (Soundness). How often does *ReSynchronizer* produce reordering suggestions that are not behavior-preserving?

RQ3 (Performance Impact). What is the impact of reordering await-expressions on runtime performance?

RQ4 (Analysis Time). How much time does ReSynchronizer take to analyze applications?

5.1 Experimental Methodology

To answer the above research questions, we applied *ReSynchronizer* to 20 open-source JavaScript applications that are available from GitHub. We analyzed these applications, applied the suggested refactorings, and measured the performance impact of the refactoring by comparing the running times of the application's tests before and after the refactoring.

Selecting subject applications

To be a suitable candidate for our technique, an application needs to apply the async/await feature to promises that are associated with I/O. Furthermore, to conduct performance measurements, we need to be able to observe executions in which the reordered await-expressions are evaluated. To this end, we focus on applications that have a test suite that we can execute, and monitor test coverage to observe whether await-expressions are executed.

To identify projects that satisfy these requirements, we wrote a CodeQL query that identifies projects that contain await-expressions in files that import a file system I/O-related

Project	LOC	#fun (async)	#await (IO)	#test IO		Brief description	
kactus	134k	12321 (335)	2430 (1201)	799	FS	Version control for sketch	
webdriverio	19k	1393 (81)	1815 (126)	1884	FS	Node WebDriver automated testing	
desktop	145k	12926 (284)	2450 (1232)	837	FS	Github desktop app	
fiddle	6.4k	346 (37)	479 (108)	609	FS	Tool for small Electron experiments	
nodemonorepo	4.3k	310 (31)	214 (160)	499	FS	Management of nodejs env/packages	
zapier	5.6k	320 (26)	136 (59)	36	FS	CLI tool for zapier applications	
wire-desktop	5.9k	294 (41)	553 (236)	37	FS	Desktop app for wire messenger	
cspell	9.8k	676 (70)	367 (226)	954	FS	Spell checker for code	
sourcecred	32k	2424 (186)	840 (191)	1824	FS	Reputation networks for OSS	
bit	50k	5738 (251)	2488 (2144)	405	FS	Component collaboration platform	
vscode-psl	8.7k	681 (87)	665 (406)	450	FS	Profile Scripting Lang VSCode plugir	
gatsby	81k	3047 (598)	4145 (821)	2708	FS	Web framework built on React	
jamserve	33k	5141 (4019)	10825 (1067)	3883	FS	Audio library server	
get	404	29 (6)	40 (29)	50	FS	Download Electron release artifacts	
cucumber-js	11k	655 (115)	532 (31)	445	FS	Cucumber for JS	
sapper	7.9k	675 (17)	155 (43)	151	NW	Web app framework on svelte	
svelte	56k	3652 (15)	151 (18)	3165	NW	Declarative webapp construction	
reflect	124	18 (7)	19 (6)	16	NW	Reflect directory contents	
mredux	76k	6664 (560)	1962 (719)	1331	NW	Redux for mattermost	
enquirer	5.8k	526 (54)	395 (15)	175	NW	V Stylish CLI prompts	

Table 2 Summary of GitHub projects we're using for experiments.

package¹⁵ or a network I/O-related package¹⁶, and ran it over all 85k JavaScript projects available on GitHub's LGTM.com site. This resulted in a list of 42,378 candidate projects. To further narrow the list, we filtered for projects that contain at least 50 await-expressions in files that import a file system or network I/O-related package. This left us with 1,200 candidate projects.

From these candidates, we then randomly selected a project, cloned its repository, and attempted to build the project by running the setup code. If the build was successful, we ran the project's tests and made sure they all passed. Projects with broken builds, with failing tests, or with fewer than 15 passing tests were discarded. These steps were applied repeatedly until we identified 20 projects, listed in Table 2. The columns in this table state the following characteristics for these projects:

- **LOC:** total lines of JavaScript/TypeScript in the source code of the project being analyzed (not including packages imported by the project, or test/compiled code).
- #fun (async): total number of functions in the project source code; the number between the parentheses gives the number of async functions.
- **#await (IO):** total number of await-expressions in the project source code; the number between parentheses gives the number that are I/O-dependent (as described in Section 4.7).
- **#test:** the number of tests associated with the project.
- **IO:** the I/O environment on which the reordered await expressions depend. Here, FS is the file system and NW is the network.
- Brief description: of the project (summarized from the repository's README file).

¹⁵ File system I/O-related packages our test projects use: fs, fs-admin, fs-extra, fs-tree-utils, fs-exists-cached, mock-fs, cspell-io, path-env, and tmp.

¹⁶ Network I/O-related packages our test projects use: http, https, express, client, socks, puppeteer.

Measuring run-time performance

To determine the impact of reordering await-expressions, we measure the execution time of those tests that execute at least one await-expression that was reordered. Tests that only execute unmodified code are not affected by our transformation, so their execution time is unaffected. We constructed a simple coverage tool that instruments the code to enable us to determine which tests are affected by the reordering of await-expressions.

Performance improvements are measured by comparing runtimes of each affected test before and after the reordering transformation. For our experiments, we ran the tests 50 times and calculated the average running time for each test over those 50 runs. This procedure was followed both for the original version of the project, and for the reordered version.

We took several steps to minimize potential bias or inconsistencies in our experimental results. First, we minimized contention for resources by running all experiments on a "quiet" machine where no other user programs are running. For our OS we chose Arch linux: as a bare-bones linux distribution, this minimizes competing resource use between the tests and the OS itself (since there are fewer processes running in the background than would be the case with most other OSs). We also configured each project's test runner so that tests are executed sequentially¹⁷, removing the possibility for resource contention between tests.

During our initial experiments we observed that the first few runs of test suites for the file system dependent projects were always slower, and determined this was due to some files remaining in cache between test runs, reducing the time needed to read them as compared to the first runs that read them directly from disk. To prevent such effects from skewing the results of our experiments, we introduced a "warm-up" phase in which we ran the tests 5 times before taking performance measurements. We also decided to run the tests for the version with reorderings applied *before* the original version. Hence, if there is any caching bias resulting from the order of the experiments it would just make our results worse.

For network-dependent projects, we decided to focus on projects whose test suites can be run locally (i.e., on localhost) rather than over some remote server. This way, we avoid any bias from the random network latency present on real networks. This also has the effect of minimizing the effect of our reorderings: in the presence of slow network requests, we would expect the await reordering to have an enhanced positive effect on performance. In answering RQ3, we perform an experiment to explore this conjecture.

All experiments were conducted on a Thinkpad P43s with an Intel Core i7 processor and 32GB RAM.

5.2 RQ1 (Applicability)

To answer RQ1, we ran *ReSynchronizer* on each of the projects described in Table 2. Table 3 displays some metrics on the results, namely:

- Awaits Reordered (%): the absolute number of await-expressions reordered, with the parenthetical giving what fraction this is of the project's total I/O-dependent awaits
- Tests Affected (%): the total number of affected tests (i.e., the number of tests that execute at least one reordered await-expression), with the parenthetical giving the percentage of the project's total tests this represents. For example: for the Kactus project there are 172 impacted tests, which is 21.5% of the 799 tests associated with the project.

¹⁷Some of the projects we tested relied on jest for their testing, while others used mocha. By default, jest runs tests concurrently, so we relied on its command-line argument runInBand to execute tests sequentially. This issue does not arise in the case of mocha, which runs tests sequentially by default.

Project	Awaits Reordered (%)	Tests Affected (%)	Resync Time (s)
kactus	72 (6.0%)	172 (21.5%)	121
webdriverio	9 (7.1%)	12 (0.6%)	19
desktop	67 (5.4%)	187 (22.3%)	177
fiddle	3 (2.8%)	2(0.3%)	8
nodemonorepo	22 (13.8%)	15 (3.0%)	7
zapier-platform-cli	16 (27.1%)	2 (5.6%)	5
wire-desktop	31 (13.1%)	14 (37.8%)	6
cspell	22 (9.7%)	26 (2.7%)	8
sourcecred	22 (11.5%)	29 (1.6%)	14
bit	116 (5.4%)	8 (2.0%)	204
vscode-psl	19 (4.7%)	116 (25.8%)	8
gatsby	103 (12.5%)	43 (1.6%)	30
jamserve	59 (5.5%)	272 (7.0%)	62
get	6 (20.7%)	3~(6.0%)	5
cucumber-js	13 (41.9%)	17 (3.1%)	64
sapper	35 (81.4%)	4 (2.6%)	26
svelte	5 (27.8%)	1 (0.03%)	67
reflect	4 (66.7%)	3 (18.8%)	12
mredux	3 (0.42%)	6 (0.45%)	85
enquirer	1 (6.7%)	71 (40.6%)	27

Table 3 Number and percentage of awaits reordered, per test project.

From this table, it can be seen that our analysis reorders between 0.4% and 81.4% of the I/O-dependent await-expressions (17.8% on average). While the number of reorderings strongly depends on the nature of the project being analyzed, it is clear that a nontrivial number of asynchronous computations has been scheduled suboptimally.

From the **Tests Affected** column in this table, it can be seen that between 0.03% and 40.6% of the projects' tests execute code affected by reorderings (9.4% on average), which is also a huge range. Note that the number of affected tests is not necessarily correlated with the number of awaits reordered either: indeed, cucumber-js, the project with the highest fraction of awaits reordered, has one of the lowest fractions of affected tests at only 3.1%. Clearly, the number of affected tests depends strongly on the way the developers structured their tests and on the distribution of the reorderings across the project. This underscores how important it is to only consider the affected tests when measuring the impact of the reorderings on performance, to avoid the results being skewed by unaffected tests.

5.3 RQ2 (Soundness)

The results in Table 3 demonstrated that *ReSynchronizer* was able to identify many await expressions that are candidates for reordering. However, if the unsoundness of the analysis would lead to many invalid reordering suggestions, the tool would not be very useful.

To determine if this unsoundness manifests itself in practice, we checked if the reorderings suggested by ReSynchronizer caused any test failures. In practice, we have not observed any situations where unsoundness manifests itself via invalid reorderings. In the 20 subject applications, we did not observe a single case where reordering await-expressions caused a test failure. While this is no guarantee that ReSynchronizer always proposes program behavior-preserving reorderings, it does suggest that the refactorings suggested by ReSynchronizer are not significantly less reliable than many state-of-the-art in refactoring tools.

Project	Avg Speedup (%)	Max Speedup (%)	% Sig Speedup ($%$)		
kactus	7.2%	32.4%	80.2%		
webdriverio	1.5%	5.4%	16.7%		
desktop	8.3%	35.4%	90.9%		
fiddle	9.4%	16.6%	50.0%		
nodemonorepo	3.5%	10.5%	86.7%		
zapier-platform-cli	8.0%	8.9%	100.%		
wire-desktop	5.4 %	17.3%	50.0%		
cspell	4.3%	14.1%	50.0%		
sourcecred	5.2%	20.2%	48.3%		
bit	4.6%	16.7%	15.4%		
vscode-psl	8.6%	75.0%	8.6%		
gatsby	8.7%	52.2%	44.2%		
jamserve	0.99%	23.1%	12.9%		
get	1.3%	3.4%	33.3%		
cucumber-js	12.3%	62.5%	17.6%		
sapper	53.6%	80.1%	25.0%		
svelte	6.8%	6.8%	100.%		
reflect	1.1%	7.3%	66.7%		
mredux	7.8%	9.2%	50.0%		
enquirer	4.2%	38.1%	14.1%		

Table 4 Results of performance experiments on github projects – Tests.

5.4 RQ3 (Performance Impact)

Table 4 shows the results of our performance experiments, with the following columns:

- Avg Speedup (%): the average percentage speedup over all affected tests for the project. This is computed as $1-harmean\left(\frac{t_i \text{ average time with reordering}}{t_i \text{ average time with original code}}\right)$; the harmonic mean¹⁸ of this timing ratio over all affected tests t_i . If this value is negative it indicates a slowdown.
- Max Speedup (%): the maximum percentage speedup (i.e., the speedup for the test which was most improved by our reordering).
- Sig Speedup (%): the percentage of tests for which there was a statistically significant speedup. We want to count how many of the tests were sped up by our reordering; but if we just counted how many tests had an average speedup after reordering, this would not account for the variance of our data. To address this, we performed a standard two-tailed t-test with the timings for each test with and without the reorderings. The t-test indicates a significant result only when the measured difference in timing is large with respect to the variability of the data, with "how large" being controlled by the confidence level (here, we chose 90% confidence). This is a measure of the proportion of the affected tests that our technique actually improved (with 90% confidence).
- Average run times (in seconds) for each individual affected test with and without reordering, for all projects, are included in the supplementary materials.

From Table 4, we see that the average speedups for the affected tests ranges from 0.99% to 53.6% for the projects under consideration, whereas maximum speedups range from 3.4% to 80.1%, suggesting that there is a large amount of variability in the performance improvements. As a result, one might wonder what effect these tests with huge improvements

¹⁸ The harmonic mean is used since we are computing the average of ratios.

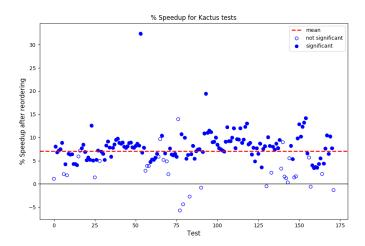


Figure 5 Average percentage speedups for all Kactus tests.

have on the average speedup, and whether a few outliers are significantly skewing the data. We address this with our last column, which shows the proportion of the tests for which we see a statistically significant speedup. Here too, we see a big range, with 8.6% to 100.% of the affected tests seeing statistically significant speedups.

To better understand the variability in our experimental results, we decided to take a closer look at the observed average speedups for all individual tests for the Kactus project¹⁹, shown in Figure 5. This chart shows the percentage speedup as a result of reordering 72 await-expressions in Kactus, for each of Kactus's 172 impacted tests. Here, results for tests for which the reordering has a statistically significant effect on the runtime are depicted as colored circles, and those where the effect is not significant are shown as empty circles.

From Table 4 we recall that 80.2% of Kactus's affected tests are statistically significantly sped up, and indeed on this graph the vast majority of the tests experience a significant effect. From this graph we also get some information that is not available in the table: looking at the distribution of test speedups, we see that the test with the maximum speedup of 32.4% is indeed an outlier. We also see that most of the tests have speedups clustered fairly closely around the average of 7.2% (indicated by the dashed line on the graph). This is encouraging, as it means our reordering has a fairly consistent positive effect on the performance of Kactus. Finally, we see that although there are a few tests that incur a slowdown, none of these indicate a significant effect.

Prompted by these results, we decided to take an even closer look at the variability in our results. To this end, we created Figure 6, which shows the individual runtimes for each experiment run of one specific test of Kactus. For this, we chose as representative test #117, which executes the code in the motivating example presented in Section 3, and for which we observed an average speedup of 9.5%, which is fairly close to the mean of 7.2%. The figure displays the runtimes for this test both with the original version of Kactus and with the version with all reorderings applied. The mean of each of these runtimes is indicated using dot-dashed and dashed lines respectively.

 $^{^{19}}$ Supplemental materials include results from similar experiments with the other 19 subject applications.

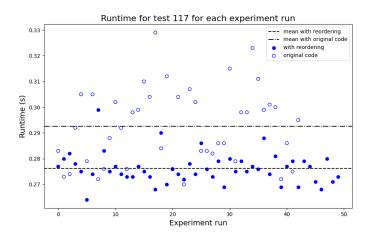


Figure 6 Runtimes (in seconds) for all experiment runs of Kactus test 117.

From Figure 6, we observe that there is less variation in the running time of the test after reordering. This same pattern is seen with other tests²⁰. Our conjecture is that this reduction in variability of running times occurs because, before reordering, a test will experience the sum of the times needed to access multiple files, each of which may exhibit worst-case access time behavior. However, after reordering, when files are being accessed concurrently, the test execution experiences the maximum of these file-access times, i.e., experiencing the sum of the worst-case file access behaviors no longer occurs. We see the same phenomenon with network accesses²¹. This reduction in runtime variability is a positive side effect of the transformation, as it makes application runtime more stable and predictable.

To determine the impact of network latency on the performance of network-dependent reorderings, we conducted an experiment where we simulated different amounts of latency by manually 22 adding slowdowns of 50ms, 100ms, and 200ms to all the network calls that reordered await-expressions depend on. In each case, we ran the tests suites 50 times with and without the reordering, and report the average. Table 5 displays the results of this experiment. Generally, as network latency increases so too does the speedup due to the reordering. The only exception to this trend is seen as latency increases from 100ms to 200ms for the reflect project, where the average speedup goes from 2.9% to 2.8%. This small decrease is easily explained: with a big enough latency the runtimes are increased so that the relative difference from the speedup is smaller²³.

This is what we expected, since with the reordering multiple slow requests can be running at the same time and the execution does not need to wait for the total sum of all the latent request times. We also see that the percentage of affected tests where the speedup is significant either increases or is unchanged. From this experiment, we conclude that our reordering transformation becomes even more helpful as network latency increases.

 $^{^{20}}$ Supplementary materials include similar graphs for a few other tests, all of which follow the same trend.

²¹ Supplementary materials include some graphs analogous to Figure 6 for network-dependent projects. ²² To add the slowdowns, we follow the strategy used in the npm package connect-slow[3], which wraps a network call in a call to setTimeout using the specified slowdown time.

 $^{^{23}}$ E.g., for reflect test 1, we see average runtimes of 0.250s and 0.229s for 100ms latency (without/with reordering resp.), which is a speedup of 7.7%. Then, for 200ms latency the same test sees runtimes of 0.451s and 0.417s (without/with reordering resp), which only corresponds to a 6.2% speedup.

	No Latency		50ms Latency		100ms Latency		200ms Latency	
Project	Avg	% Sig	Avg	% Sig	Avg	% Sig	Avg	% Sig
sapper	53.6%	25.0%	53.9%	25.0%	55.2%	75.0%	59.4%	75.0%
svelte	6.8%	100.%	7.9%	100.%	10.8%	100.%	11.8%	100.%
reflect	1.1%	66.7%	2.3%	66.7%	2.9%	66.7%	2.8%	66.7%
mredux	7.8%	50.0%	20.2%	100.%	20.3%	100.0%	22.3%	100.%
enquirer	4.2%	14.1%	7.7%	97.2%	18.3%	97.2%	35.0%	97.2%

Table 5 Effect of await reorderings with and without simulated network latency.

5.5 RQ4 (Analysis Time)

Table 3's last column shows the time required by *ReSynchronizer* to process each of the subject projects, which range from 10k-160k lines of code. As can be seen from the table, the longest analysis time was 204 seconds. Applying the program transformation took less than 5 seconds for each project tested. Hence, our analysis scales to large applications.

5.6 Threats to Validity

Beyond the risks caused by the unsoundness of the static analysis that we already discussed, we consider the following threats to validity.

It is possible that the 20 projects used in our evaluation are not representative of JavaScript projects using async/await, so our results might not generalize beyond them. However, these projects were selected at random, and we observed the same trends among them.

In designing our performance evaluations, we were mindful of potential sources of bias to our results. We described the reasoning behind our design and how we mitigated bias in Section 5.1. In the case of caching bias, we ran our tests with reordered code *before* the tests for the original code, so that any bias would be against us.

Finally, our results might not generalize to I/O other than the file system or the network, such as database I/O. We conjecture that they will, as the logic of splitting an await-expression to maximize concurrency is environment-agnostic.

6 Related Work

This section covers related work on side-effect analysis and on refactorings related to asynchrony and concurrency.

Side-Effect Analysis

Our paper relies on interprocedural side-effect analysis to determine whether statements can be reordered without changing program behavior. Work on side-effect analysis started in the early 1970s, with the objective of computing dataflow facts that can be used to direct compiler optimizations.

Spillman[31] presents a side-effect analysis for the PL/I programming language that computes the expressions whose value may change as a result of assignments to variables. Spillman's analysis accounts for aliasing induced by pointers and parameter-passing, and is specified operationally as a procedure that creates a matrix associating variables with all expressions whose value would be impacted by an assignment to that variable. Procedure invocations are represented by additional rows in the matrix and side-effects for such invocations are computed in invocation order, using a fixpoint procedure to handle recursion.

A few years later, Allen[1] presents an interprocedural data flow analysis in which a simple intraprocedural analysis first identifies definitions that may affect uses outside a block, and uses in a block that may be affected by definitions outside the block. An interprocedural analysis then traverses a call graph in reverse invocation order to combine the facts computed for the individual procedures. Allen's algorithm does not handle recursive procedures.

Banning[4] presents an interprocedural side-effect analysis that accounts for parameter-induced aliasing in a language with nested procedures, and defines notions MOD and REF for flow-insensitive side-effects, and USE and DEF for flow-sensitive side-effects. Banning's flow-insensitive technique determines the set of variables immediately modified by a procedure and assumes the availability of a call graph to map variables in a callee to variables in a caller. The side-effect of a procedure call is then computed by way of a meet-over-all-paths solution. Our analysis follows Banning's approach but defines MOD and REF in terms of access paths [22] instead of names of variables, and relies on SSA form for improved precision (for access paths rooted in local variables).

Cooper and Kennedy[5] present a faster algorithm for solving the same problem of alias-free flow-insensitive side-effect analysis as Banning[4]. To improve the performance of the algorithm, they divide the problem into two distinct cases: side-effects to reference parameters (i.e., interprocedural function parameter aliasing), and global variables. They introduce a new data structure, the binding multigraph, for side-effect tracking through reference parameters, and a new, linear algorithm for side-effect tracking through global variables.

Later work by Landi et al. [17] focused on computing MOD sets for languages with general-purpose pointers. Pointers introduced another type of aliases to the problem of computing side effects, and Landi et al. extended previous work on computing MOD sets, by adapting and incorporating an existing algorithm for approximating pointer-based aliases.

Since their introduction by Banning[4], MOD and REF algorithms have also been adopted for use as parts of other dataflow analyses. Lapkowski and Hendren [18] present an algorithm for computing SSA numbering for languages with pointer indirection, which relies on MOD/REF side-effect analysis to track when the variable referred to by an SSA representation is being reassigned (in order to signal the need for a new SSA number).

Cytron et al.[6] also present an algorithm for computing SSA form which makes use of the MOD and REF side-effect analysis in order to determine when a variable could be modified indirectly by a statement. This work does not consider aliasing through pointers, and just uses the reference parameter and global variable aliasing as presented by Banning.

Refactorings related to Asynchrony and Concurrency

Gallaba et al.[11] present a refactoring for converting event-driven code into promise-based code. They assume that event-driven APIs conform to the error-first protocol (i.e., the first parameter of the callback functions is assumed to be a flag indicating whether an error occurred) and consider two strategies: "direct modification" and "wrap-around", where the latter approach is similar to "promisification" performed by libraries such as universalify. Their work predates the wide-spread adoption of async/await and does not show how to introduce these features, though there is a brief discussion how some of the presented mechanisms provide a first step towards refactorings for introducing async/await.

Dig[7] presented an overview of the challenges associated with refactorings related to the introduction and use of asynchronous programming features for Android and C# applications. Lin et al.[20] present *Asynchronizer*, a refactoring tool that enables developers to extract long-running Android operations into an AsyncTask. Since Java is multi-threaded, Android

applications may exhibit real concurrency, so (unlike with the JavaScript applications that we consider in our work) care must be taken to prevent data races that may cause nondeterministic failures. To this end, Lin et al. extend a previously developed static data race detector [26]. In later work, Lin and Dig[19] study the use of Android's three mechanisms for asynchronous programming: AsyncTask, IntentService, and AsyncTaskLoader and the scenarios for which each of these mechanisms is well-suited. They observe that developers commonly misuse AsyncTask for long-running tasks that it is not suitable for, and present a refactoring tool, AsyncDroid, that assists with the migration to IntentService.

Okur et al.[24] studied the use of asynchronous programming in C#, soon after that language added an async/await feature in 2012. At the time of this study, callback-based asynchronous programming was still dominant, although async/await was starting to be adopted widely. To facilitate the transition, Okur et al. created a refactoring tool, Asyncifier for automatically converting C# applications to use async/await. Okur et al. also observed several common anti-patterns involving the misuse of async/await, including unnecessary use of async/await and using long-running synchronous operations inside of async methods, and developed another tool, Corrector for detecting and fixing some of these issues.

Several other projects are concerned with refactorings for introducing and manipulating concurrency. Dig et al.[9] presented *Relooper*, a refactoring tool for converting sequential loops into parallel loops in Java programs. Wloka et al.[32] presented *Reentrancer*, a refactoring tool for making existing Java applications reentrant, so that they can be deployed on parallel machines without concurrency control. Dig et al.[8] presented *Concurrencer*, a refactoring tool that supports three refactorings for introducing AtomicInteger, Concurrencer, and FJTASK data structures from the java.util.concurrent library. Okur et al.[23] presented two refactoring tools for C#, *Taskifier* and *Simplifier*, for transforming Thread and ThreadPool abstractions into Task abstractions, and for transforming Task abstractions into higher-level design patterns.

Schäfer et al.[29] present a framework of synchronization dependences that refactoring engines must respect in order to maintain the correctness of a number of commonly used refactorings in the presence of concurrency. Khatchadourian et al.[15] present a refactoring for migrating between sequential and parallel streams in Java 8 programs.

Kloos et al.[16] present JSDefer, a refactoring tool aimed at improving webpage performance by increasing concurrent loading of embedded scripts. This is done by deferring independent webpage scripts; like ReSynchronizer, JSDefer reasons about the dependence of their reordering targets in order to determine if the reordering will affect functionality. However, unlike our work, Kloos et al. make use of a dynamic analysis to determine dependence. JSDefer is also reordering entire scripts instead of individual statements.

7 Future Work

The main limitation of ReSynchronizer is the unsoundness and precision of the static analysis. Given the highly dynamic nature of JavaScript, this is hard to address, so one avenue of future work involves incorporating a dynamic analysis in ReSynchronizer to track data dependences between statements precisely. This would enable ReSynchronizer to perform additional reorderings by disregarding statements that "blocked" reordering due to being flagged as having global/environmental side effects by the static analysis. In particular, this is likely to help with calls to functions that are conservatively assumed to have global side effects such as eval and setTimeout. In our experience, these often do not actually have a data dependence with awaits being reordered, but static analysis is unable to determine that.

7:26 Enabling Additional Parallelism in Asynchronous JavaScript Applications

Relatedly, we are considering implementing an *interactive* usage mode. Here, the idea would be for *ReSynchronizer* to prompt the developer if it notices that it could do a better reordering if only it could prove that some statement has no global effects, and proceed with the reordering if the developer confirms that this is the case. In particular, this mode could suggest reorderings determined by the dynamic analysis that the static analysis deemed upsafe

As the concept of splitting up and reordering components of an await-expression is not specific to JavaScript, we also consider the possibility of extending this work to other languages with the <code>async/await</code> construct. In particular, we conjecture that we could apply a similar approach to C#. In that setting, the static analysis could likely be made more effective by leveraging the static guarantees provided by the type system. However, C#'s multi-threading would pose additional challenges.

8 Conclusions

The changing landscape of asynchronous programming in JavaScript makes it all too easy for programmers to schedule asynchronous I/O operations suboptimally. In this paper, we show that refactoring I/O-related await-expressions can yield significant performance benefits. To identify situations where this refactoring can be applied, we rely on an interprocedural side-effect analysis that computes, for a statement s, sets MOD(s) and REF(s) of access paths that represent sets of memory locations modified and referenced by s, respectively. We implemented the analysis using CodeQL, and incorporated it into a tool, ReSynchronizer, that automatically applies the suggested refactorings. In an experimental evaluation, we applied ReSynchronizer to 20 open-source JavaScript applications that rely on file system or network I/O, and observe average speedups of between 0.99% and 53.6% (8.1% on average) when running tests that execute refactored code. While the analysis is potentially unsound, we did not encounter any situations where applying the refactoring causes test failures.

References

- 1 Frances E. Allen. Interprocedural data flow analysis. In Jack L. Rosenfeld, editor, *Information Processing, Proceedings of the 6th IFIP Congress 1974, Stockholm, Sweden, August 5-10, 1974*, pages 398–402. North-Holland, 1974.
- 2 Pavel Avgustinov, Oege de Moor, Michael Peyton Jones, and Max Schäfer. QL: object-oriented queries on relational data. In 30th European Conference on Object-Oriented Programming, ECOOP 2016, July 18-22, 2016, Rome, Italy, pages 2:1–2:25, 2016. doi:10.4230/LIPIcs. ECOOP.2016.2.
- 3 Gleb Bahmutov. connect-slow. https://github.com/bahmutov/connect-slow, 2020. Accessed: 2020-12-13.
- John Banning. An efficient way to find side effects of procedure calls and aliases of variables. In Alfred V. Aho, Stephen N. Zilles, and Barry K. Rosen, editors, Conference Record of the Sixth Annual ACM Symposium on Principles of Programming Languages, San Antonio, Texas, USA, January 1979, pages 29–41. ACM Press, 1979. doi:10.1145/567752.567756.
- 5 Keith D. Cooper and Ken Kennedy. Interprocedural side-effect analysis in linear time. In *Proceedings of the ACM SIGPLAN'88 Conference on Programming Language Design and Implementation (PLDI), Atlanta, Georgia, USA, June 22-24, 1988*, pages 57–66, 1988. doi:10.1145/53990.53996.
- 6 Ron Cytron, Jeanne Ferrante, Barry K Rosen, Mark N Wegman, and F Kenneth Zadeck. Efficiently computing static single assignment form and the control dependence graph. ACM Transactions on Programming Languages and Systems (TOPLAS), 13(4):451–490, 1991.

- 7 Danny Dig. Refactoring for asynchronous execution on mobile devices. *IEEE Software*, 32(6):52–61, 2015. doi:10.1109/MS.2015.133.
- 8 Danny Dig, John Marrero, and Michael D. Ernst. Refactoring sequential Java code for concurrency via concurrent libraries. In 31st International Conference on Software Engineering, ICSE 2009, May 16-24, 2009, Vancouver, Canada, Proceedings, pages 397–407, 2009. doi: 10.1109/ICSE.2009.5070539.
- 9 Danny Dig, Mihai Tarce, Cosmin Radoi, Marius Minea, and Ralph E. Johnson. Relooper: refactoring for loop parallelism in Java. In Companion to the 24th Annual ACM SIGPLAN Conference on Object-Oriented Programming, Systems, Languages, and Applications, OOPSLA 2009, October 25-29, 2009, Orlando, Florida, USA, pages 793-794, 2009. doi:10.1145/1639950.1640018.
- 10 ECMA. Ecmascript 2019 language specification, 2010. Available from http://www.ecma-international.org/ecma-262/.
- 11 Keheliya Gallaba, Quinn Hanam, Ali Mesbah, and Ivan Beschastnikh. Refactoring asynchrony in JavaScript. In 2017 IEEE International Conference on Software Maintenance and Evolution, ICSME 2017, Shanghai, China, September 17-22, 2017, pages 353-363. IEEE Computer Society, 2017. doi:10.1109/ICSME.2017.83.
- 12 GitHub. CodeQL. https://github.com/codeq1, 2021. Accessed: 2021-01-05.
- 13 GitHub. CodeQL standard libraries and queries. https://github.com/github/codeq1, 2021. Accessed: 2021-01-05.
- Jordan Harband. util.promisify. https://github.com/ljharb/util.promisify, 2020. Accessed: 2020-05-14.
- Raffi Khatchadourian, Yiming Tang, Mehdi Bagherzadeh, and Syed Ahmed. Safe automated refactoring for intelligent parallelization of java 8 streams. In Joanne M. Atlee, Tevfik Bultan, and Jon Whittle, editors, *Proceedings of the 41st International Conference on Software Engineering, ICSE 2019, Montreal, QC, Canada, May 25-31, 2019*, pages 619–630. IEEE / ACM, 2019. doi:10.1109/ICSE.2019.00072.
- Johannes Kloos, Rupak Majumdar, and Frank McCabe. Deferrability analysis for JavaScript. In Haifa Verification Conference, pages 35–50. Springer, 2017.
- 17 William Landi, Barbara G. Ryder, and Sean Zhang. Interprocedural modification side effect analysis with pointer aliasing. In *In Proceedings of the SIGPLAN '93 Conference on Programming Language Design and Implementation*, pages 56–67, 1993.
- 18 Christopher Lapkowski and Laurie J Hendren. Extended ssa numbering: Introducing SSA properties to languages with multi-level pointers. In *International Conference on Compiler Construction*, pages 128–143. Springer, 1998.
- 19 Yu Lin, Semih Okur, and Danny Dig. Study and refactoring of Android asynchronous programming (T). In 30th IEEE/ACM International Conference on Automated Software Engineering, ASE 2015, Lincoln, NE, USA, November 9-13, 2015, pages 224–235, 2015. doi:10.1109/ASE.2015.50.
- Yu Lin, Cosmin Radoi, and Danny Dig. Retrofitting concurrency for Android applications through refactoring. In Proceedings of the 22nd ACM SIGSOFT International Symposium on Foundations of Software Engineering, (FSE-22), Hong Kong, China, November 16 22, 2014, pages 341–352, 2014. doi:10.1145/2635868.2635903.
- 21 Magnus Madsen, Frank Tip, and Ondřej Lhoták. Static Analysis of Event-Driven Node.js JavaScript Applications. In *Object-Oriented Programming, Systems, Languages & Applications* (OOPSLA), 2015.
- Gianluca Mezzetti, Anders Møller, and Martin Toldam Torp. Type Regression Testing to Detect Breaking Changes in Node.js Libraries. In Todd D. Millstein, editor, 32nd European Conference on Object-Oriented Programming, ECOOP 2018, July 16-21, 2018, Amsterdam, The Netherlands, volume 109 of LIPIcs, pages 7:1–7:24. Schloss Dagstuhl Leibniz-Zentrum fuer Informatik, 2018.

- 23 Semih Okur, Cansu Erdogan, and Danny Dig. Converting parallel code from low-level abstractions to higher-level abstractions. In ECOOP 2014 Object-Oriented Programming 28th European Conference, Uppsala, Sweden, July 28 August 1, 2014. Proceedings, pages 515–540, 2014. doi:10.1007/978-3-662-44202-9_21.
- Semih Okur, David L. Hartveld, Danny Dig, and Arie van Deursen. A study and toolkit for asynchronous programming in C#. In 36th International Conference on Software Engineering, ICSE '14, Hyderabad, India May 31 June 07, 2014, pages 1117–1127, 2014. doi:10.1145/2568225.2568309.
- 25 pandas. pandas. https://pandas.pydata.org, 2020. Accessed: 2020-12-13.
- 26 Cosmin Radoi and Danny Dig. Practical static race detection for Java parallel loops. In International Symposium on Software Testing and Analysis, ISSTA '13, Lugano, Switzerland, July 15-20, 2013, pages 178-190, 2013. doi:10.1145/2483760.2483765.
- 27 Veselin Raychev, Martin Vechev, and Manu Sridharan. Effective race detection for event-driven programs. In ACM SIGPLAN Notices, volume 48, pages 151–166. ACM, 2013.
- 28 Max Schäfer and Oege de Moor. Specifying and implementing refactorings. In William R. Cook, Siobhán Clarke, and Martin C. Rinard, editors, Proceedings of the 25th Annual ACM SIGPLAN Conference on Object-Oriented Programming, Systems, Languages, and Applications, OOPSLA 2010, October 17-21, 2010, Reno/Tahoe, Nevada, USA, pages 286–301. ACM, 2010. doi:10.1145/1869459.1869485.
- 29 Max Schäfer, Julian Dolby, Manu Sridharan, Emina Torlak, and Frank Tip. Correct refactoring of concurrent Java code. In ECOOP 2010 Object-Oriented Programming, 24th European Conference, Maribor, Slovenia, June 21-25, 2010. Proceedings, pages 225-249, 2010. doi: 10.1007/978-3-642-14107-2_11.
- 30 Isaac Z. Schlueter. graceful-fs. https://www.npmjs.com/package/graceful-fs, 2020. Accessed: 2020-05-14.
- 31 Thomas C. Spillman. Exposing side-effects in a PL/I optimizing compiler. In *Information Processing, Proceedings of IFIP Congress 1971, Volume 1 Foundations and Systems, Ljubljana, Yugoslavia, August 23-28, 1971*, pages 376–381, 1971.
- 32 Jan Wloka, Manu Sridharan, and Frank Tip. Refactoring for reentrancy. In Proceedings of the 7th joint meeting of the European Software Engineering Conference and the ACM SIGSOFT International Symposium on Foundations of Software Engineering, 2009, Amsterdam, The Netherlands, August 24-28, 2009, pages 173–182, 2009. doi:10.1145/1595696.1595723.
- 33 Ryan Zim. universalify. https://github.com/RyanZim/universalify, 2020. Accessed: 2020-05-14.